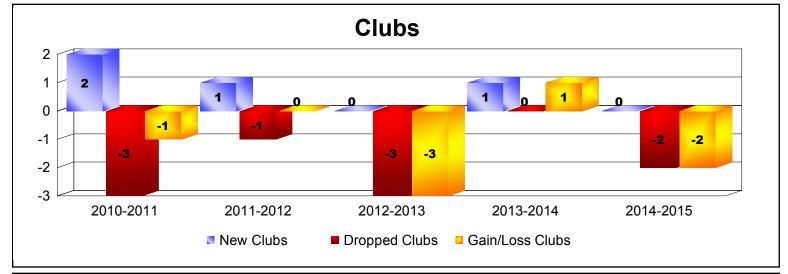
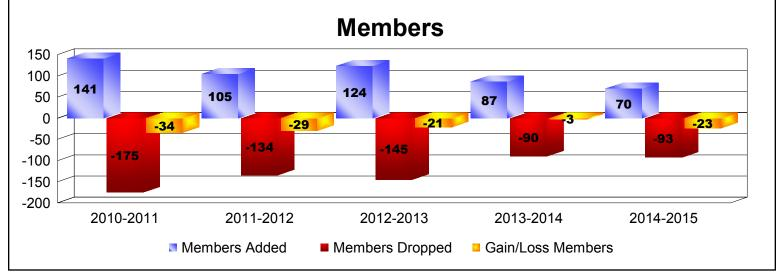
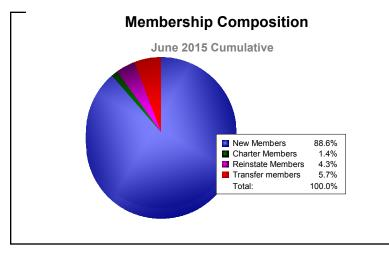
District 7 O

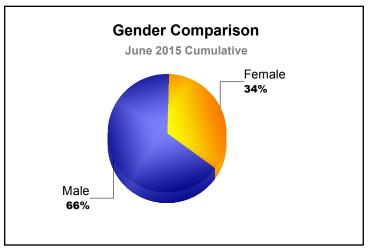
As of June 2015 Cumulative

Year	New Clubs	Dropped Clubs	Gain/ Loss Clubs	New Members	Charter Members	Reinstate Members	Transfer Members	Total Member Added	Total Members Dropped	Gain/ Loss Members
2010-2011	2	-3	-1	86	45	6	4	141	-175	-34
2011-2012	1	-1	0	58	37	5	5	105	-134	-29
2012-2013	0	-3	-3	94	19	4	7	124	-145	-21
2013-2014	1	0	1	58	24	2	3	87	-90	-3
2014-2015	0	-2	-2	62	1	3	4	70	-93	-23
Average	1	-2	-1	72	25	4	5	105	-127	-22









MBR0065 Page 1 of 1 7/23/2015 9:11:49AM